



Contents

2023 APHA Annual Report



2023 Board Of Directors



President & Officer David Lands



& Officer Kelly Boles Chapman



Diane Alves



Board Member Ashley Griffin



Board Member Mike Holloway



Board Member

Monika Hagen

Board Member James Howard



Meredith Landy



Board Member



Board Member Peggy Cummings



Rachel Kooiker



Immediate Past President & Officer



Officer Melanie Cox-Dayhuff Dave Dellin

APHA Structure

Members:

Elect State Directors.

State Directors:

Have the right and responsibility to advise the Board of Directors regarding any matter of importance to APHA by means of resolutions.

Board of Directors:

Sets association policy. Responsible for planning the future direction of the association, while ensuring its fiscal integrity.

Chief Executive Officer:

Responsible for day-to-day operation and guidance of the association. Implements policies adopted by the State Directors and Board of Directors. Carries out decisions made by resolution of the Board of Directors.

Leadership Team:

Responsible for the day-to-day management of departments.

4

Membership by Location

United States

LOCATION	TOTAL
Alabama	327
Alaska	39
Arizona	891
Arkansas	367
California	2,023
Colorado	1,094
Connecticut	72
Delaware	60
District of Columbia	74
Florida	1,160
Georgia	552
Hawaii	27
Idaho	594
Illinois	757
Indiana	579
lowa	753
Kansas	594
Kentucky	313

LOCATION	TOTAL
Louisiana	354
Maine	88
Maryland	166
Massachusetts	183
Michigan	921
Minnesota	758
Mississippi	305
Missouri	822
Montana	550
Nebraska	416
Nevada	306
New Hampshire	118
New Jersey	221
New Mexico	256
New York	392
North Carolina	683
North Dakota	230
Ohio	392

LOCATION	TOTA
Oklahoma	1,510
Oregon	849
Pennsylvania	549
Rhode Island	(
South Carolina	33
South Dakota	29'
Tennessee	55
Texas	5,184
Utah	490
Vermont	68
Virginia	34.
Washington	1,014
West Virginia	9
Wisconsin	730
Wyoming	32.
U.S. Total	30,26

International

LOCATION	TOTAL
Argentina	2
Australia	63
Austria	280
Belgium	302
Belize	1
Brazil	7
Bulgaria	7
China	15
Colombia	7
Costa Rica	15
Croatia	21
Czech Republic	402
Denmark	139
Dominican Republi	c 6
Estonia	1
Finland	42
France	758

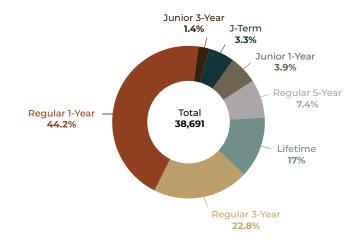
LOCATION	TOTAL
Germany	1,422
Greece	1
Hungary	39
Ireland	15
Israel	10
Italy	831
Japan	14
Luxembourg	23
Mexico	282
Namibia	3
Netherlands	316
New Caledonia	7
New Zealand	5
Norway	60
Panama	7
Poland	98
Russia	1

LOCATION	TOTAL
Saudi Arabia	4
Singapore	2
Slovakia Republic	92
Slovenia	51
South Africa	10
South East Asia	5
Spain	74
Sweden	239
Switzerland	179
Thailand	1
United Kingdom	69
Unknown	42
Uruguay	1
Venezuela	10
Foreign Total	5,935

Canada


LOCATION	TOTAL
Alberta	752
British Columbia	350
Manitoba	109
New Brunswick	53
Newfoundland	6
Nova Scotia	93
Ontario	461
Prince Edward II	9
Quebec	298
Saskatchewan	295
Yukon	3
Canadian Total	2,429

Grand Total	38.691
Canada	2,429
International	5,935
United States	30,262



Paint Horse Distribution

Total horses registered in 2023

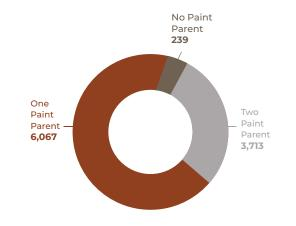


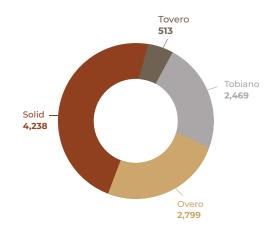
Registration & Breeding Statistics				
Year	Horses Registered Annually	Horses Transferred Annually	Mares Bred	Stallion Breeding Reports
2023	10,019	11,183	*	*
2022	9,943	12,749	17,802	4,164
2021	9,881	13,679	18,286	4,752
2020	9,706	12,312	16,099	4,823
2019	9,145	12,023	15,494	4,745

*Please note: Because the majority of stallion breeding reports are received by APHA late in the year, complete statistics are not available when the Annual Report is compiled. Totals for 2023 will be available in next year's report. Also note that as late reports are filed, totals for previous years might increase.

Total Horses Registered by Bloodline









Leading Breeders

2023 Leading Breeders Halter Points EarnedBreederHalter PointsHalter Points-Earners1. Susan & Phillip Drawdy, Fort Pierce, Florida1,045112. Kellie Nihiser, Paris, Kentucky898123. Fred & Vanessa Cole, Patoka, Illinois89784. Gena Viator, Royse City, Texas65415. Kenton A. Young, Leitchfield, Kentucky6351

2023 Leading Breeders Halter Point-Earners			
Breeder	Halter Point-Earners	Points Earned	
1. Simons Show Horses LLC, Aubrey, Texas	23	535	
2. Brad Perkins, Thomas, Oklahoma	16	409	
3. Fred & Vanessa Cole, Patoka, Illinois	14	103	
4. Katherine A. Demeyer-Callaway, Shingle Springs, Californ	ia 13	58	
5. Kellie Nihiser, Paris, Kentucky	12	898	
5. Janis Kengis, MD, Hartland, Wisconsin	12	144	
5. Angelika Feld, Germany	12	37	

2023 Leading Breeders Performance Points Earned Breeder Performance Points Earned Performance Point-Earnel				
Simons Show Horses LLC, Aubrey, Texas	3,699	38		
2. Steven H. & Lisa Grider, Bismarck, Missouri	1,477	2		
3. Tim & Cindy Snapp, New Carlisle, Ohio	1,464	7		
4. Brad Perkins, Thomas, Oklahoma	1,185	33		
5. Susan E. Juroe, Longmont, Colorado	1,117	11		

2023 Leading Breeders Performance Point-Earners			
Breeder	Performance Point-Earners	Performance Points	
1. Simons Show Horses LLC, Aubrey, Texas	38	3,669	
2. Brad Perkins, Thomas, Oklahoma	33	1,185	
3. Yarnelle Farms, Columbia City, Indiana	27	710	
4. Cross Creek Farm, Flemingsburg, Kentucky	18	893	
5. Janis Kengis, MD, Hartland, Wisconsin	17	861	

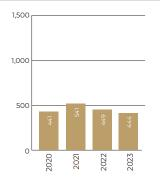



Horse Analysis by Location

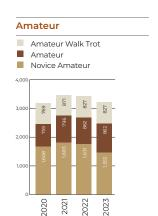
				Ту	/pe			Sex		E	Bloodli	ne
	Daint	Total		-	6-11-4	T. I. (0	Challiana.		G. I. II		ne Paint	Two
ທ	Paint Alabama	Horses 63	Overo 23	Tobiano 15	Solid 22	Tob/Ove	Stallions 24	Mares 37	Geldings 2	Cropout	Parent 45	Parents 16
ţ	Alaska	4	23	2	- 22	0	0	37	1	0	3	10
Ta .	Arizona	129	49	21	53	6	57	53	19	3	73	53
Sti	Arkansas California	77 401	17 136	14 69	45 181	<u>1</u> 15	26 152	209	9 40	2 18	62 262	13 121
	Colorado	203	45	78	73	7	78	107	18	2	126	75
폏	Connecticut	5	2	1	2	0	2	2	1	0	4	1
t	Delaware	7 191	7 65	0 49	0 70	7	5 85	2 83	23	13	125	2 53
Unite	Florida Georgia	74	22	16	34	2	35	32	7	8	51	15
5	Hawaii	2	0	0	2	0	1	1	0	0	2	0
	Idaho	114 122	24 51	30 13	55 57	<u>5</u> 1	45 45	62	7 12	2	76 77	36
	Illinois Indiana	88	31	19	35	3	37	65 32	19	3	55	<u>42</u> 30
	Iowa	266	92	65	94	15	101	129	36	5	140	121
	Kansas	163	40	45	64	14	65	82	16	1	86	76
	Kentucky Louisiana	<u>85</u> 57	26 13	19 19	38 24	2 1	34 27	46 27	<u>5</u> 3	0 2	57 40	28 15
	Maine	5	0	2	3	0	1	3	1	0	5	0
	Maryland	26	12	5	7	2	7	19	0	0	14	12
	Massachusetts Michigan	<u>7</u> 183	59 59	2 50	1 66	<u> </u>	2 54	<u>3</u> 96	2 33	0 2	<u>5</u> 111	70
	Minnesota	190	66	41	77	6	60	106	24	3	114	73
	Mississippi	62	7	25	26	4	24	33	5	0	44	18
	Missouri Montana	174 217	44 51	<u>38</u> 66	82 92	10 8	67 73	91 127	16 17	1 8	114 136	59 73
	Nebraska	115	45	26	36	8	43	67	5	4	64	47
	Nevada	40	9	8	22	1	10	22	8	1	29	10
	New Hampshire New Jersey	13 25	6 13	4 8	2 3	1	<u>4</u> 5	9 16	<u> </u>	0 2	<u>7</u> 9	6 14
	New Mexico	42	10	10	20	2	17	23	2	1	31	10
	New York	55	20	9	23	3	19	28	8	4	38	13
	North Carolina North Dakota	91 124	34 17	14 66	37 37	6 4	<u>41</u> 58	42 63	<u>8</u> 3	3	67 62	21 59
	Ohio	154	58	27	67	2	50	82	22	6	107	41
	Oklahoma	453	111	88	239	15	169	231	53	9	300	144
	Oregon Pennsylvania	180 81	56 27	45 17	68 33	11 4	62 33	89 37	29 11	3 4	120 61	57 16
	Rhode Island	1	1	0	0	0	0	1	0	1	0	0
	South Carolina	61	29	7	23	2	26	27	8	5	45	11
	South Dakota Tennessee	200 134	25 43	88 34	80 50	<u>7</u> 7	96 59	98 64	6 11	1 7	103 76	96 51
	Texas	1,354	373	209	742	30	458	723	173	73	977	304
	Utah	111	28	33	48	2	44	58	9	1	78	32
	Vermont Virginia	8 49	4 16	10	2 20	3	23	3 20	2 6	0	<u>4</u> 31	<u>2</u> 18
	Washington	140	51	29	56	<u>3</u> 4	<u>23</u> 41	79	20	3	93	44
	West Virginia	14	3	6	5	0	7	6	1	0	11	3
	Wisconsin Wyoming	162 93	56 22	46 18	55 49	5 4	60 43	90 41	12 9	2 1	95 68	65 24
	Total U.S.	6,616	1,945		2,921	242	2,478	3,412	726	215	4,308	2,093
	A							-	_			
International	Australia Austria	7 78	3 18	0 30	25	<u> </u>	2 41	<u>5</u> 36	0	0	5 48	2 30
듬	Belgium	135	37	35	54	9	56	78	i	1	70	64
莨	Belize	1	0	1	0	0	0	1	0	0	0	1
띰	Brazil Bulgaria	<u>9</u> 2	1 0	2 0	2 2	<u>4</u> 0	<u>5</u>	<u>3</u>	1 0	0	<u>4</u>	<u>5</u> 1
딮	China	7	1	3	3	0	6	1	0	0	3	4
벁	Colombia	4	0	1	3	0	1	3	0	0	4	0
므	Costa Rica Croatia	13 4	3 0	2	6 2	0	3 2	10	0	2 0	<u>8</u> 1	<u>3</u> 3
	Czech Republic	175	23	70	63	19	81	89	5	1	88	86
	Denmark	29	14	3	7	5	11	16	2	0	10	19
	Dominican Republ Finland	<u>2</u> 3	0	1 0	2	1	0	2	0	0	2	0
	France	577	144	173	201	59	286	289	2	0	208	369
	Germany	504	108	196	166	34	243	250	11	5	272	227
	Hungary	<u>12</u> 2	<u>3</u>	<u>4</u> 1	3 1	2	5	6	1	1 0	2	7
	Ireland Israel	<u>2</u> 1	0	0	1	0	1 0	0	0	0	0	1
	Italy	539	174	102	222	41	246	290	3	0	262	277
	Japan Luxembourg	1 6	0 2	0	1 3	<u>0</u>	0	1 5	0	0	<u>1</u> 3	<u> </u>
	Mexico	144	34	18	87	5	66	78	0	1	110	33
	Namibia	1	0	0	1	0	1	0	0	0	0	1
	Netherlands New Caledonia	102	22 0	<u>43</u> 0	24 0	13 1	43 0	55 1	<u>4</u> 0	0	<u>46</u> 0	<u>56</u> 1
	Norway	8	0		5	2	6	2	0	0	4	4
	Panama	1	0	1	0	0	0	1	0	0	1	0
	Poland Slovakia Republi	47 54	5 15	13 24	26 11	<u>3</u> 4	23 26	22 28	0	0	33 18	14 36
	Slovenia	20	5	6	7	1	7	28 11	1	0	5	14
	South Africa	5	0	2	2	i	4	0	1	0	4	1
	South East Asia Spain	1 35	11	0	0 13	0 4	1 15	0 19	0 1	0 1	22	0 12
	Sweden	48	10	11	24	3	17	27	4	0	35	13
	Switzerland	19	5 5	5	9	0	6	9	4	1	8	10
	United Kingdom	24	5	5	9	5	12	12	0	0	11	13
пd	Alberta	257	70	72	104	11	110	134	13	4	147	106
ade	British Columbia	87	16	33	34	4	40	41	6	2	57	28
ď	Manitoba Now Prupowiek	69	19	11	32	7	32	31	6	0	44	25
Can	New Brunswick Newfoundland	131	<u>4</u> 0		<u>4</u> 1	0	3 0	<u>7</u> 1	3 0	0	<u>5</u> 1	8 0
ט	Nova Scotia	20	5	11	3	1	8	10	2	0	8	12
	Ontario	92	31	16	38	7	36	47	9	4	51	37
	Prince Edward II Quebec	<u>3</u> 89	0 20	<u>2</u> 19	1 45	<u> </u>	<u>3</u> 42	0 41	<u>0</u>	0	2 65	1 24
	Saskatchewan	146	41		64	13	63	78	5	ĭ	79	66
	Unknown	10		6	0	^	10	7	1		าา	
	Unknown Total International	18 3,403	4 854		8 1,317	0 271	10 1,559	7 1,750	1 94	0 24	12 1,759	6 1,620
				961	1,317							

Program Participation

Paint Alternative Competition (PAC) (Ride America is included in PAC)







E-Shows: Created in March 2020; APHA was the first international equine breed organization to launch an online horse show platform

Year	Date	Total Entries	Paid Out	Participants	Horses	States/Countries Represented
2023	6 E-Shows (5 bi-monthly, 1 PAC World Championship)	294	\$3,817	78	89	29 States/7 Countries
2022	6 E-Shows (5 bi-monthly, 1 PAC World Championship)	313	\$3,275	93	107	34 States/13 Countries
2021	11 Monthly E-Shows	323	\$3,080	80	85	19 States/9 Countries

Championship Show History

YWCS & OAWCS Combined

Year	Date	Location	Entries	Judges	Horses	States/ Countries Represented
2023**	June 23-July 9	Fort Worth, TX	26,148	5	1,459	51
2022**	June 24-July 10	Fort Worth, TX	22,495	5	1,094	47
2021*	June 25-July 11	Fort Worth, TX	26,200	5	1,349	48
2020	September 18-October 4	Fort Worth, TX	21,560	5	1,536	44



Halter Million

Year	Date	Location	Entries	Judges	Horses	States/ Countries Represented
2023**	September 23-October 1	Fort Worth, TX	10,905	5	493	43
2022**	September 24-October 2	Fort Worth, TX	11,005	5	531	40
2021*	September 27-October 3	Fort Worth, TX	7,187	5	394	37

^{**2022-2023 -} All world championship halter classes (Open, Amateur & Youth) except performance halter and color took place at the Halter Million, in addition to APHA Breeders' Futurity halter classes and WCHA halter classes.

Approved Show Participation

60,474

2022

120

542

1,295

1,362

577

494

168

5,480

4,337

12,569

239,308

Solid Paint-Bred

2023

1,928

1,048

2,705

7,327

9,724

3,703

4.171

10,416

6,794

4,373

1,923

2,736

2023

2,179

1,440

2,896

7,192

11,418

2,949

4,005

9,383

7.112

3,983

1,842

3,114

2023

28

116

315

1,276

423

424

896

458

534

112

20

4,602

2023

8,475

4,703

12,526

28,005

42,103

11,380

16,663

37,235

26,174

15,517


8,083

12,550

223,414

57,513

56,848



- 1	Open	
5_	Month	2022
7	January	1,818
	February	1,747
)	March	3,506
3	April	7,716
)	May	9,364
	June	3,283
		5,580
3	July	3,300
	August	11,755
	September	6,958
9_	October	4,278
3	November	
	December	
	Total	60,474
	Amateur	
3	Month	2022
	Month January	1,685
	February	1,592
	March	3,575
_	April	7,686
_	May	10,947
7	<u>June</u>	2,800
	July	4,664
<u>) </u>	August	10,490
5	September	6,611
3	October	3,978
-	November	922
3	December	2,757
		2,707
	Total	57,707
	Total	57,707
		57,707
_	Amateur S	57,707 olid Pa
	Amateur S	57,707 olid Pa
3	Amateur Something	57,707 olid Pa 2022 8
3	Amateur So Month January February	57,707 olid Pa 2022 8 4
3	Amateur Something Month January February March	57,707 olid Pa 2022 8 4 120
3	Amateur Something Month January February March April	57,707 olid Pa 2022 8 4 120 542
3	Amateur Something Month January February March April May	57,707 olid Pa 2022 8 4 120 542 1,295
5	Amateur Something Month January February March April May June	57,707 olid Pa 2022 8 4 120 542 1,295 337
5	Amateur Somethia Month January February March April May June July	57,707 olid Pa 2022 8 4 120 542 1,295 337 566
3 3 5 5 5 5 5 5 5 7 7 7 7 7 7 7 7 7 7 7	Amateur Somethia Month January February March April May June July August	57,707 olid Pa 2022 8 4 120 542 1,295 337 566 1,362
5	Amateur Somethia Month January February March April May June July August September	olid Pa 2022 8 4 120 542 1,295 337 566 1,362
3 3 3 3 3 3 3 3 3 3 3 3 3 3 3 3 3 3 3 3	Amateur Somethia Month January February March April May June July August September	57,707 olid Pa 2022 8 4 120 542 1,295 337 566 1,362
3 3 3 3 3 3 3 3 3 3 3 3 3 3 3 3 3 3 3 3	Amateur Something Month January February March April May June July August September October	olid Pa 2022 8 4 120 542 1,295 337 566 1,362
3 3 3 3 3 3 3 3 3 3 3 3 3 3 3 3 3 3 3 3	Amateur Somethia Month January February March April May June July August September October November	57,707 olid Pa 2022 8 4 120 542 1,295 337 566 1,362 577 494
3 3 5 5 5 5 5 5 5 7 7 7 7 7 7 7 7 7 7 7	Amateur Something Month January February March April May June July August September October	olid Pa 2022 8 4 120 542 1,295 337 566 1,362 577 494
3 3 3 3 3 3 3 3 3 3 3 3 3 3 3 3 3 3 3 3	Amateur Some Month January February March April May June July August September October November December Total	57,707 olid Pa 2022 8 4 120 542 1,295 337 566 1,362 577 494 7 168 5,480
3	Amateur Some Month January February March April May June July August September October November December Total	57,707 olid Pa 2022 8 4 120 542 1,295 337 566 1,362 577 494 7 168 5,480
3	Amateur Some Month January February March April May June July August September October November December Total	57,707 olid Pa 2022 8 4 120 542 1,295 337 566 1,362 577 494 7 168 5,480
3	Amateur Some Month January February March April May June July August September October November December Total	57,707 olid Pa 2022 8 4 120 542 1,295 337 566 1,362 577 494 7 168 5,480 FRIES 2022 7,872
33 3 3 3 3 3 3 3 3 3 3 3 3 3 3 3 3 3 3 3	Amateur Some Month January February March April May June July August September October November December Total	57,707 olid Pa 2022 8 4 120 542 1,295 337 566 1,362 577 494 7 168 5,480
3	Amateur Some Month January February March April May June July August September October November December Total	57,707 olid Pa 2022 8 4 120 542 1,295 337 566 1,362 577 494 7 168 5,480 FRIES 2022 7,872 6,362 15,198
33 3 3 3 3 3 3 3 3 3 3 3 3 3 3 3 3 3 3 3	Amateur Some Month January February March April May June July August September October November December Total TOTAL ENT Month Jan Feb Mar	57,707 olid Pa 2022 8 4 120 542 1,295 337 566 1,362 577 494 7 168 5,480 FRIES 2022 7,872 6,362 15,198
33.4.0.0.0.0.0.0.0.0.0.0.0.0.0.0.0.0.0.0	Amateur Some Month January February March April May June July August September October November December Total TOTAL ENT Month Jan Feb Mar Apr	57,707 olid Pa 2022 8 4 120 542 1,295 337 566 1,362 577 494 7 168 5,480 FRIES 2022 7,872 6,362 15,198 33,046
33.4.0.0.0.0.0.0.0.0.0.0.0.0.0.0.0.0.0.0	Amateur Some Month January February March April May June July August September October November December Total TOTAL ENT Month Jan Feb Mar Apr May	57,707 olid Pa 2022 8 4 120 542 1,295 337 566 1,362 577 494 7 168 5,480 TRIES 2022 7,872 6,362 15,198 33,046 43,272
3 3 3 3 3 3 3 3 3 3 3 3 3 3 3 3 3 3 3 3	Amateur Some Month January February March April May June July August September October November December Total TOTAL ENT Month Jan Feb Mar Apr May June	olid Pa 2022 8 4 120 542 1,295 337 566 1,362 577 494 7 168 5,480 RIES 2022 7,872 6,362 15,198 33,046 43,272 10,997
3 3 3 3 3 3 3 3 3 3 3 3 3 3 3 3 3 3 3	Amateur Some Month January February March April May June July August September October November December Total TOTAL ENT Month Jan Feb Mar Apr May June July	olid Pa 2022 8 4 120 542 1,295 337 566 1,362 577 494 7 168 5,480 RIES 2022 7,872 6,362 15,198 33,046 43,272 10,997 21,298
3	Amateur Some Month January February March April May June July August September October November December Total TOTAL ENT Month Jan Feb Mar Apr May June July August May June July August Month Jan Feb Mar Apr May June July Aug	57,707 olid Pa 2022 8 4 120 542 1,295 337 566 1,362 577 494 7 168 5,480 TRIES 2022 7,872 6,362 15,198 33,046 43,272 10,997 21,298 42,871
3 3 3 3 3 3 3 3 3 3 3 3 3 3 3 3 3 3 3	Amateur Some Month January February March April May June July August September October November December Total TOTAL ENT Month Jan Feb Mar Apr May June July August May June July August May Sept	57,707 olid Pa 2022 8 4 120 542 1,295 337 566 1,362 577 494 7 168 5,480 RIES 2022 7,872 6,362 15,198 33,046 43,272 10,997 21,298 42,871 25,165
3	Amateur Some Month January February March April May June July August September October November December Total TOTAL ENT Month Jan Feb Mar Apr May June July August May June July August Month Jan Feb Mar Apr May June July Aug	57,707 olid Pa 2022 8 4 120 542 1,295 337 566 1,362 577 494 7 168 5,480 TRIES 2022 7,872 6,362 15,198 33,046 43,272 10,997 21,298 42,871

i.		
Youth		
Month	2022	2023
January	2.394	1.966
February	1,472	884
March	3,335	2,643
April	6,302	4,684
May	8,275	6,599
June	1,706	1,235
July	4,136	3,417
August	6,627	6,040
September	3,449	4,181
October	2,717	2,216
November	825	1,518
December	3.095	3,013
Total 4	44,333	38,396
1014	,555	50,550
Novice Ama		
Month	2022	2023
January	343	547
February	388	319
March	1,319	1,295
April	3,132	2,556
May	4,247	4,314
June	1,017	1,174
July	2,055	1,576
August	3,680	3,230
September	2,418	2,401
October	1,173	1,157
November	300	816
December	712	965
	THE RESERVE OF THE PARTY OF THE	
Total 2	0,784	20,350
Total 2	20,784	20,350
Youth Solid	Paint-l	Bred
Youth Solid Month	Paint-l	Bred 2023
Youth Solid Month January	Paint-l 2022 0	Bred 2023 0
Youth Solid Month January February	Paint-l 2022 0	Bred 2023 0
Youth Solid Month January February March	Paint-l 2022 0 0 54	Bred 2023 0 0 42
Youth Solid Month January February March April	Paint-1 2022 0 0 54 189	Bred 2023 0 0 42 96
Youth Solid Month January February March April May	Paint-1 2022 0 0 54 189 414	2023 0 0 42 96 477
Youth Solid Month January February March April May June	Paint-1 2022 0 0 54 189 414 72	2023 0 0 42 96 477 90
Youth Solid Month January February March April May June July	Paint-1 2022 0 0 54 189 414 72 81	Bred 2023 0 0 42 96 477 90 193
Youth Solid Month January February March April May June July August	Paint-l 2022 0 0 54 189 414 72 81 378	2023 0 0 42 96 477 90 193 407
Youth Solid Month January February March April May June July August September	Paint-l 2022 0 0 54 189 414 72 81 378 187	Bred 2023 0 0 42 96 477 90 193 407
Youth Solid Month January February March April May June July August September October	Paint-I 2022 0 0 54 189 414 72 81 378 187 93	Bred 2023 0 0 42 96 477 90 193 407 172 140
Youth Solid Month January February March April May June July August September October November	Paint-I 2022 0 0 54 189 414 72 81 378 187 93	Bred 2023 0 0 42 96 477 90 193 407 172 140 24
Youth Solid Month January February March April May June July August September October November December	Paint-I 2022 0 0 54 189 414 72 81 378 187 93 4	Bred 2023 0 0 42 96 477 90 193 407 172 140 24
Youth Solid Month January February March April May June July August September October November	Paint-I 2022 0 0 54 189 414 72 81 378 187 93	Bred 2023 0 0 42 96 477 90 193 407 172 140 24
Youth Solid Month January February March April May June July August September October November December	Paint-I 2022 0 0 54 189 414 72 81 378 187 93 4	Bred 2023 0 0 42 96 477 90 193 407 172 140 24
Youth Solid Month January February March April May June July August September October November December Total	Paint-I 2022 0 0 0 54 189 414 72 81 378 187 93 4 36 1,508	Bred 2023 0 0 42 96 477 90 193 407 172 140 24
Youth Solid Month January February March April May June July August September October November December	Paint-I 2022 0 0 54 189 414 72 81 378 187 93 4 36 1,508	Bred 2023 0 0 42 96 477 90 193 407 172 140 24 0 1,641
Youth Solid Month January February March April May June July August September October November December Total TOTAL HOR Month	Paint-I 2022 0 0 54 189 414 72 81 378 187 93 4 36 1,508	Bred 2023 0 0 42 96 477 90 193 407 172 140 24 0 1,641
Youth Solid Month January February March April May June July August September October November December Total TOTAL HOR Month Jan	Paint-I 2022 0 0 54 189 414 72 81 378 187 93 4 36 1,508	Bred 2023 0 0 42 96 477 90 193 407 172 140 24 0 1,641
Youth Solid Month January February March April May June July August September October November December Total TOTAL HOR Month Jan Feb	Paint-1 2022 0 0 54 189 414 72 81 378 187 93 4 36 1,508 SES 2022 422 179	Bred 2023 0 0 42 96 477 90 193 407 172 140 24 0 1,641
Youth Solid Month January February March April May June July August September October November December Total TOTAL HOR Month Jan Feb Mar	Paint-1 2022 0 0 54 189 414 72 81 378 187 93 4 36 1,508 SES 2022 422 179 557	Bred 2023 0 0 42 96 477 90 193 407 172 140 24 0 1,641 2023 478 97 453
Youth Solid Month January February March April May June July August September October November December Total TOTAL HOR Month Jan Feb Mar Apr	Paint-1 2022 0 0 54 189 414 72 81 378 187 93 4 36 1,508 SES 2022 422 179 557 741	Bred 2023 0 0 42 96 477 90 193 407 172 140 24 0 1,641 2023 478 97 453 722
Youth Solid Month January February March April May June July August September October November December Total TOTAL HOR Month Jan Feb Mar Apr May	Paint-I 2022 0 0 54 189 414 72 81 378 187 93 46 1,508 SES 2022 422 179 557 741 661	Bred 2023 0 0 42 96 477 90 193 407 172 140 244 0 1,641 2023 478 97 453 722 781
Youth Solid Month January February March April May June July August September October November December Total TOTAL HOR Month Jan Feb Mar Apr May June	Paint-I 2022 0 0 54 189 414 72 81 378 187 93 46 1,508 SES 2022 422 179 557 741 661 338	2023 0 0 42 96 477 90 193 407 172 140 24 0 1,641 2023 478 97 453 722 781 377
Youth Solid Month January February March April May June July August September October November December Total TOTAL HOR Month Jan Feb Mar Apr May June July	Paint-I 2022 0 0 54 189 414 72 81 378 187 93 46 1,508 SES 2022 422 179 557 741 661 338 373	Bred 2023 0 0 42 96 477 90 193 407 172 140 24 0 1,641 2023 478 97 453 722 781 377 272
Youth Solid Month January February March April May June July August September October November December Total TOTAL HOR Month Jan Feb Mar Apr May June July August	Paint-I 2022 0 0 54 189 414 72 81 378 187 93 4 366 1,508 SES 2022 422 179 557 741 661 338 373 355	Bred 2023 0 0 42 96 477 90 193 407 172 140 24 0 1,641 2023 478 97 453 722 781 377 272 322
Youth Solid Month January February March April May June July August September October November December Total TOTAL HOR Month Jan Feb Mar Apr May June July Aug Sept	Paint-I 2022 0 0 54 189 414 72 81 378 187 93 4 36 1,508 SES 2022 422 179 557 741 661 338 373 355 279	2023
Youth Solid Month January February March April May June July August September October November December Total TOTAL HOR Month Jan Feb Mar Apr May June July Aug Sept Oct	Paint-I 2022 0 0 54 189 414 72 81 378 187 93 4 56 1,508 SES 2022 422 179 557 741 661 338 373 355 279 124	2023 42 96 477 90 193 407 172 140 24 0 1,641 2023 478 97 453 722 781 377 272 322 265 156
Youth Solid Month January February March April May June July August September October November December Total TOTAL HOR Month Jan Feb Mar Apr May June July Aug Sept Oct Nov	Paint-I 2022 0 0 54 189 414 72 81 378 187 93 4 36 1,508 SES 2022 422 179 557 741 661 338 373 355 279 124 71	2023 478 97 453 722 265 156 70
Youth Solid Month January February March April May June July August September October November December Total TOTAL HOR Month Jan Feb Mar Apr May June July Aug Sept Oct	Paint-I 2022 0 0 54 189 414 72 81 378 187 93 4 56 1,508 SES 2022 422 179 557 741 661 338 373 355 279 124	2023 42 96 477 90 193 407 172 140 24 0 1,641 2023 478 97 453 722 781 377 272 322 265 156

Nov

Dec

Total

^{*2021 -} The weanling world championship halter classes, all APHA Breeders' Futurity halter classes and WCHA took place at The Lone Star Gathering (now called the Halter Million).

2023 Top 20 Shows

By horses per judge

Rank	Show	Location	Date	Horses	Entries	2022 Rank	# of Judges	Adjoining Show
1	European Paint Horse Championships sponsored by Zone 12 Coordinating Committee	Kreuth, GM	8/18	304	1,546	1	5 ZOR	
2	Ugly Sweater Extravaganza sponsored by Florida PHC & Georgia PHC	Ocala, FL	12/1	177	1,055	12	4 POR x 4 POR	Holiday Classic sponsored by Florida PHC (177/1,054)
3	Fort Worth Stock Show & Rodeo Paint Horse Show sponsored by FWSSR & Texas PHC	Fort Worth, TX	1/23	171	815	8	4 POR	
4	APHA Zone 2 Show sponsored by Zone 2 Coordinating Committee	Las Vegas, NV	5/17	168	822	2	6 ZOR x 4 POR	APHA Zone 2 POR sponsored by Silver State PHC (165/794)
5	Copper Country sponsored by Arizona PHC	Scottsdale, AZ	1/1	167	732	9	4 POR x 4 POR	Copper Country sponsored by Arizona PHC (182/736)
6	Paint Horse Congress #2 sponsored by Kansas PHA	Oklahoma City, OK	10/19	166	721	16	4 POR x 4 POR	Paint Horse Congress #1 sponsored by Kansas PHA (166/720)
7	Show of the Year #1 sponsored by California PHA	Ranch Murieta, CA	4/26	160	750	10	4 POR x 4 POR	Show of the Year #2 sponsored by California PHA (153/679)
8	German Paint Horse Championship sponsored by Paint Horse Club Germany	Kreuth, GM	6/29	154	772	14	4 POR	
9	Paint the Future sponsored by Texas PHC	Waco, TX	4/6	150	806	3	4 POR	
10	Zone 4 Memorial Day Classic sponsored by Zone 4 Coordinating Committee	Waco, TX	5/26	144	730	7	6 ZOR	
11	Houston Livestock Show & Rodeo sponsored by HLSR	Houston, TX	3/13	141	755	13	3 POR	
12	Great 8 Zone-O-Rama sponsored by Zone 8 Coordinating Committee	Cloverdale, IN	5/5	140	841	17	6 ZOR	
13	Copper Country sponsored by Arizona PHC	Scottsdale, AZ	12/29	138	686	4	4 POR x 4 POR	Copper Country POR sponsored by Arizona PHC
14	Zone One- The Big Paint Show sponsored by Zone I Coordinating Committee	Nampa, ID	8/9	128	782	5	6 ZOR x 4 POR	Copper Country POR sponsored by Arizona PHC
15	Texas Wildflower sponsored by Gulf Coast PHC & Texas PHC	Waco, TX	3/2	127	654	6	4 POR	
16	Virginia Color Classic Futurity Show sponsored by Virginia PHC	Lexington, VA	9/1	114	575	-	4 POR	
17	Fall Color Classic #1 sponsored by Michigan PHC & Indiana PHC	Cloverdale, IN	10/26	113	542	11	4 POR x 4 POR	Fall Color Classic #2 sponsored by Michigan PHC & Indiana PHC (111/528)
18	IPHA Fall Breeders Futurity and POR sponsored by Illinois PHA	Gifford, IL	9/1	107	527	18	4 POR	
19	IPHA Spring Fling sponsored by Illinois PHA	Gifford, IL	4/14	107	515	19	4 POR	
20	Washington State PHC Classic #1 sponsored by Washington State PHC	Monroe, WA	7/21	105	618	-	3 POR x 3 POR	Star Spangled Horse Show #2 sponsored by Washington State PHC (104/590)



Incentive Programs



Breeders' Trust Annual Payouts

Stallion	Total Number of Foals	Total Earnings	Average Earnings Per Foal
Zippos Sensation	50	\$24,014.94	\$480.30
All Time Fancy	73	\$19,809.32	\$271.36
The Original Cowboy	38	\$14,179.26	\$373.14
Lazy Loper (QH)	22	\$10,512.65	\$477.85
The Sugar Daddy	29	\$10,374.42	\$357.74

Top 5 Gross Earnings					
Payee Earnings					
Fred or Vanessa Cole	\$8,622.48				
Simons Show Horses LLC	\$7,765.77				
Robert or Patricia Ross	\$5,492.10				
Sally Griffin	\$5,339.03				
Susan & Phillip Drawdy	\$4.904.17				



Stallions Subscribed

		Points Total		
Nominated Foal/Sire	Earnings	Open/Amateur	Distribution	Owner/Nominator/Subscribe
Call Me A Cowboy/	\$6,009.05	687	\$4,206.33	Robert or Patricia Ross
The Original Cowboy		158.5	\$600.90	Marylyn Caliendo
		528.5	\$1,201.82	Simons Show Horses LLC
Get The Sensation/	\$5,737.90	656	\$4,016.53	Sally Griffin
Zippos Sensation		36	\$573.79	Tim and Cindy Snap
		620	\$1,147.58	Simons Show Horses LLC
FVR Stylin Phil/	\$5,720.40	654	\$4,004.28	Fred or Vanessa Cole
Hes Stylin		243	\$572.04	Gena Viator
		411	\$1,144.08	Hes Stylin Syndicate
Wicked Crome/	\$5,501.73	629	\$3,851.21	Kristin M Roman
The Gentlemens Club		98	\$550.18	Neal P Stevenson
		531	\$1,100.34	Lauren Bork
Almost Too Tempting/	\$4,767.00	545	\$3,336.90	Kristen G Shaw
Almost Too Fancy		67	\$476.70	Tammy Mills
		478	\$953.40	Becky Brock

BREEDERS' 131 paid entries competed for \$330,000 FUTURITY

Platinum Division:

Leading Sire of Money Earning Foals for the Platinum Division:

Execute, owned by Carolyn C. Stewart

Gold Division:

293 paid entries competed for \$210,000

Leading Sire of Money Earning Foals for the Gold Division:

Trillions, owned by Jim and Georgia Snow

Total for all divisions:

424 entries competed for \$540,000



Introduced in 2020, Chrome Cash is an APHA-exclusive incentive offered as a class within a class at select performance horse competitions, traditional all-around shows and international events.

Chrome Cash is open to all registered Paint Horses: Regular Registry and Solid Paint-Bred. The owner must be a current APHA member in good standing. Participants enter the Chrome Cash classes per each event's rules. Entry fees are jackpotted back as payouts; designated shows with sponsors or matching funds will have added money.

	2021	2022	2023
NCHA Payouts	\$200,514	\$427,289	\$778,499
NCHA Entries	428	920	1,839
NRCHA Payouts	\$11,600	\$23,675	\$28,825
NRCHA Entries	56	116	149
ARHFA Payouts	N/A	\$7,300	\$20,600
ARHFA Entries	N/A	25	51

	2021	2022	2023
NRHA Payouts	N/A	\$15,234	\$65,876.50
NRHA Entries	N/A	50	233
SHTX Payouts	N/A	N/A	\$2,125
SHTX Entries	N/A	N/A	17
All-Around Payouts	N/A	\$40,000	\$87,275
All-Around Entries	N/A	293	824
International Payouts	N/A	\$22,300	\$25,500
International Entries	N/A	151	261

Paint Barrel Racing Incentive Program

_	*includes Texas-Bred Money	2020	2021	2022	2023
	PBRIP Events	62	121	133	118
	PBRIP Enrollments	437	426	499	391
	PBRIP Money Paid Out	\$69,090	\$110,790	\$137,463*	\$125,800*

PBRIP Participating States

Colorado Florida Georgia

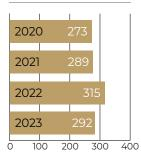
Illinois Kansas Louisiana Missouri New Mexico

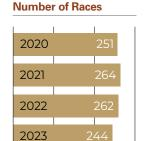
Oklahoma

Pennsylvania

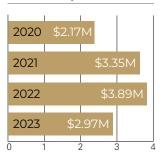
Paint Racing

Number of Starters





Purse Money in Millions



Lifetime Leading Racing Sires by Money Earned

	Horse Name	Money Earned		Horse Name	Money Earned
1.	Royal Quick Flash	\$7,389,652	6.	Awesome Chrome	\$2,036,207
2.	CRM Livewire	\$6,780,655	7.	Easy JetToo	\$1,591,503
3.	Judys Lineage	\$5,679,729	8.	Dos Poruno	\$1,589,838
4.	Country Quick Dash	\$4,044,472	9.	TreasuredToo	\$1,399,379
5.	Texas Hero	\$3,375,442	10.	PYC Paint Your Wagon (QH)	\$1,235,084

200

2023 Top 10 Races by Purse Money

	Race	Grade	Track	City, State	Purse
1.	Speedhorse Graham Paint & Appaloosa Futurity	G1	Remington Park	Oklahoma City, OK	\$230,375
2.	Oklahoma Paint & Appaloosa Futurity	G1	Remington Park	Oklahoma City, OK	\$203,465
3.	PSBA American Paint Classic Futurity	G1	Remington Park	Oklahoma City, OK	\$153,700
4.	Pot O'Gold Futurity	G1	Will Rogers Downs	Claremore, OK	\$81,700
5.	Texas Hero Paint & Appaloosa Futurity	G1	Lone Star Park	Grand Prairie,TX	\$76,940
6.	Colors of Houston Futurity	G2	Sam Houston	Houston,TX	\$64,480
7.	Colors of the Wind Paint & Appaloosa Futurity	G1	Retama Park	Selma,TX	57,568
8.	Speedhorse Paint & Appaloosa Futurity	G1	Fair Meadows	Tulsa, OK	\$55,927
9.	Colors of Texas Paint Maturity	G2	Sam Houston	Houston,TX	\$34,250
10.	National Cowboy & Western Heritage Museum Stakes	G1	Remington Park	Oklahoma City, OK	\$33,300

Publications & Social Media



Chrome

2023 APEX Award

· Award of Excellence: Feature Writing: "The Concrete Cure," Fall 2022 Chrome

2023 American Horse Publications Equine Media Awards

- · Winner: Association Equine Media Feature Single Article—"The Concrete Cure," Fall 2022 Chrome
- · Winner: Association Equine Media Cover Page Design—"Cowboy Man," Spring 2022 Chrome
- · Winner: Freelance Writer Personality Profile Single Article—"Lyle @ Home," Spring 2022 Chrome
- · Reserve: Association Equine Media Editorial Design—"Lyle @ Home," Spring 2022 Chrome
- · Reserve: Freelance Writer Equine Journalism Article—"Lyle @ Home," Spring 2022 Chrome
- · 3rd Association Equine Media Editorial Design— "Scents & Sensibility," Winter 2022 Chrome

Official Publication of Mule Alley at the

Fort Worth Stockyards.

Total Circulation: 28,865

Paint Horse Journal

2023 APEX Award

· Award of Excellence: Magazines, Journals & Tabloids - Print (entire issue over 32 pages)

2023 American Horse Publications Equine Media Awards

- · Reserve: Association Equine Media Service to the Consumer Single Article—"Building a Brand," July/August 2022 Paint Horse Journal
- · Reserve: Service to the Horse Industry Single Article—"Marked For Greatness," January/February 2022 Paint Horse Journal
- · Honorable Mention Association Equine Media Editorial Design—"Gene Pool Puzzle," November/December 2022 Paint Horse Journal

Total Circulation: 21,656

Social Media



on Facebook



on Instagram





on Twitter/X

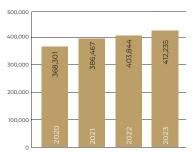




followers

3,280 YouTube subscribers


Total Social Media Contacts



Annual Report

Financials

American Paint Horse Association financial statments coming soon







Scholarship Recipients

New Academic Scholarships

Anna Claire Smith	Bud & Beverly Shoemaker Honorarium	Texas State University
Camey Powers	Ken Winder Memorial Endowment	Texas A&M University
Haylee Triplitt	Floyd & Maryann Moore Endowment #2	West Texas A&M University
Julius Culwell	Joann Cook Memorial Endowment	East Central Community College
Reese Byers	Dr/Mrs. Wonderlich Endowment	Wichita State University
Teagan Goble	Lynn Simmons Memorial #1 Endowment	Blinn College
Treylyn Hancock	Ashley Huntington Memorial Endowment	Texas Tech University
Kevin Holthuijsen	Matt Diamond Memorial Endowment	KNHS

Academic Scholarship Renewals

Antonia Lee Dinulescu	Lee Newsome Endowment	University Of Texas At Austin
Gianna Pozzi	Illinois Paint Horse Club Endowment #1	Baylor University
Grace A. Carter	California Paint Racing Association Endowment	Carroll College
Jenna Milford	Bill & Rachael Yoesel Memorial Endowment	Colby Community College
Kimberly Laue	Jason Sheriff Memorial Endowment	Midway University
Kristin Dahl	Zone 3 Endowment #1	Texas A&M University
Madison Mendes	Dr. Bill Jackson Memorial	Modesto Junior College
Melissa Cruzan	Roland and Joan Hoch Endowment	University of South Carolina
Reece Chapman	Cross Timbers Paint Horse Club Endowment #1	Ball State University
Ruby Voortmeyer	Utah Paint Horse Club Endowment #1	University of South Carolina
Samantha Stubblefield	Lynn Simons Memorial Endowment #2	Baylor University
Stevie Lise Brown	Robert & Mary Parrott Endowment	University of Tennessee At Martin

APHA Youth World Show/Halter Million Scholarships Redeemed

Abigail Zawisza	\$2,800	University of Georgia	
Alison Bergmann	\$1,550	University of Wisconsin River Falls	
Anna Wessel	\$250	Anoka Ramsey Community College	
Avery Mortman	\$4,500	Baylor University	
Brady Hattan	\$250	Bradley University	
Biloxi Shultz	\$1,400	Texas A&M University	
Brogan Hill	\$400	Fresno State University	
Bryanna Carney	\$2,450	California State University - Fresno	
Bucki Smith	\$3,650	Lubbock Christian University	



Scholarship Recipients

APHA Youth World Show/Halter Million Scholarships Redeemed

Cloey Martindale	\$125	Stetson University
Courtney Walters	\$1,250	North Centeral Texas College
Ella Barton	\$650	Indiana State University
Emma Goffard	\$6,300	Texas Christian University
Erin Wright	\$6,150	Louisiana Tech
Evelyn Kronlage	\$1,150	Pikes Peak State College
Grace Gerbus	\$2,150	South Dakota State University
Haley Thomas	\$1,200	Texas State Univeristy
Hannah Maher	\$750	Black Hawk College East Campus
Jeanie Marie Hall	\$1,400	Murray State College
Kaylynn Heitman	\$9,600	Texas A&M University
Kendal Fellegy	\$2,000	Southeastern Oklahoma State University
Kimber Cobbs	\$2,250	Olivet Nazarene University
Landyn Kidd	\$400	Stephan F Austin State University
Lauren Hall	\$2,050	Auburn University
Leah Blay	\$1,050	University of Findlay
Lillie Walthall	\$2,200	Abilene Christian University
Maddison Waller	\$1,250	Keiser University
Makayla Foster	\$1,150	Oklahoma State University
Mattie Weaver	\$2,950	Wallace State Community College
Micheal Wagner Jr	\$800	Texas Horseshoeing School
Nicole Ellerbrock	\$2,425	The University of Findlay
Peyton Staat	\$1,450	Texas Christian University
Presley Parker	\$2,000	Tyler Junior College
Rebecca Figueroa	\$11,450	Southern Methodist University
Reese Byers	\$4,350	Wichita State University
Renee McCray	\$1,350	Oklahoma State University
Samantha Stubblefield	\$1,000	Baylor University
Serena Wilborn	\$1,400	Northeastern Junior College
Sophie McLochlin	\$500	Purdue University
Sydney Shaw	\$2,450	Sam Houston State University
Teagan Goble	\$7,700	Blinn College
Treylyn Hancock	\$2,000	Texas Tech University
Total	\$102,150	

Scholarship Endowments

Endowments may be established in the form of an honorarium or a memorial in any name. Donations to these endowments are totaled together until the current minimum of \$25,000 is reached. When the minimum amount is reached, the fund becomes permanent and the American Paint Horse Foundation issues a \$1,000 academic scholarship, annually, in that club or individual's memory or honor. Any amount of money may be donated to an established honorarium or memorial endowment, but a minimum of \$1,000 must be donated to begin one. All scholarships go directly to the college, university or trade school.

Permanent Youth World Show Scholarship Endowment Benefactors

Perpetuates scholarships at each Youth World Show in their name:

Arizona PHC Endowment, established 2019

Gregg Reisinger YWS Scholarship Endowment, established 2021

Marx Endowment, established 2019

Rebecca Baker Memorial Endowment Scholarships, established 2014

Robyn Hanna Sportsmanship Endowment, established 2019

YWS Class Scholarship Endowment, established 2013

Permanent Academic Scholarship Endowment Benefactors

Perpetuates a \$1,000 scholarship annually in their name

Arizona Paint Horse Club Endowment #2, established 1997

Arizona Paint Horse Club Endowment, established 1997

Ark La Tex Paint Horse Club Endowment, established 2005

Ashley Huntington Memorial Endowment, established 2013

Bill & Joye Bryan Endowment, established 2007

Bill and Rachael Yoesel Memorial Endowment, established 2013

Bob & Theda Bartholomew Endowment, established 2014

Bud & Beverly Shoemaker Endowment, established 2014

California Paint Racing Association Endowment, established 1995

Central California Paint Horse Club Endowment, established 1991

Cross Timbers Paint Horse Club Endowment #1, established 2008

Cross Timbers Paint Horse Club Endowment #2, established 2013

Dr. & Mrs. Lyle Wonderlich Endowment, established 1985

Dr. & Mrs. W.V. Garnier Family Endowment, established 1987

Dr. Bill Jackson #1 Endowment, established 1996

Dr. Bill Jackson Memorial Endowment #2, established 1999

Floyd & Maryann Moore Honorarium Fund #2, established 2008

Floyd and Maryanne Moore Endowment #1, established 2007

Gulf Coast Paint Horse Club Members Endowment, established 2018

Idaho Paint Horse Club Endowment, established 1994

Illinois Paint Horse Club Endowment #1, established 1999

Illinois Paint Horse Club Endowment #2, established 2003

Jason Sheriff Memorial Endowment, established 2014

Joann Cook Memorial Endowment, established 1996 Jodi Murray Memorial Endowment, established 2022

Keith LaMoine Memorial Endowment, established 1994

Lee Newsom Endowment, established 1983

Lynn Simons Memorial Endowment #1, established 2005

Lynn Simons Memorial Endowment #2, established 2007

Lynn Titlow Memorial Endowment, established 2017

Matt Diamond Memorial Endowment, established 1995

Michael Ochetto. Jr Memorial Fund. established 2021

Mickea Smith Endowment, established 2008

Nebraska Paint Horse Club Endowment, established 1991

Nevada Paint Horse Club Endowment #1, established 2000

Scholarship Endowments

Nevada PHC #2 / Sheila Plimpton Memorial Endowment, established 2007

Paul White Memorial Endowment, established 2004

Robert and Mary Parrott Endowment, established 2005

Robert Haas Endowment, established 1998

Robyn Hanna Sportsmanship Award Memorial Endowment, established 2014

Rocky Mountain Paint Horse Association YDF Scholarship, established 2017

Roland & Joan Hoch Endowment, established 1994

Southwest Washington Paint Horse Club Endowment, established 1989

Utah Paint Horse Club Endowment #1, established 1998

Utah Paint Horse Club Endowment #2, established 2000

Utah Paint Horse Club Endowment #3, established 2001

Wanda West Memorial Fund, established 2023

Washington State Paint Horse Club Endowment, established 2005

Williamson/Brashears Endowment, established 2014

Zone 1 Endowment #1, established 1995

Zone 1 Endowment Scholarship #2, established 1996

Zone 1 Endowment #3, established 2001

Zone 2 / Duane Pettibone Memorial, established 2000

Zone 2 Endowment, established 2000

Zone 3 Endowment #1. established 1997

Zone 3 Endowment #2, established 2000

Zone 3 Endowment #3, established 2003

Zone 3 Endowment #4, established 2010

Incomplete Honorarium Endowment Funds

These honorariums require a minimum of \$25,000 to issue a scholarship:

AjPHA Honorarium / Youth Member of the Year Fund

Banks Ready Youth World Show Courage Honorarium, c/o George Ready, Hernando, Mississippi

Jan Anderson Honorarium Fund

Michigan Paint Horse Club Scholarship Fund

These honorariums require a minimum of \$12,000 to issue a scholarship:

Mississippi Paint Horse Club Honorarium Fund, c/o Betty Sikes, Brandon, Mississippi

New Mexico Paint Horse Club Honorarium Fund, c/o Bill Golliet, Hagerman, New Mexico

Utah Paint Horse Club Honorarium Fund #4, c/o Brad Jones, Ogden, Utah

These honorariums require a minimum of \$10,000 to issue a scholarship:

Mr. & Mrs. Joe Bachmuth Honorarium Fund, Cullman, Alabama

Incomplete Memorial Endowment Funds

These memorial funds require a minimum of \$25,000 to issue a scholarship:

Brett Scott Fredericks Memorial Fund

Gary Gordon Memorial Fund

Larry Sheriff Memorial Fund

Marti Cibrowski McLain Memorial Fund

Nevada PHC #3 / Ken Winder Memorial Fund

Suzanna Smiles Memorial Fund

Suzette Busby Memorial Fund

Zippos Sensation Memorial Fund

These memorial funds require a minimum of \$15,000 to issue a scholarship:

Dean Jones Memorial Fund

Jim Pacelli Memorial Fund

Maxine Howington Memorial Fund

Scholarship Endowments

Incomplete Memorial Endowment Funds (cont'd)

This memorial fund requires a minimum of \$12,000 to issue a scholarship: A J "Jack" Campbell Memorial Fund

These memorial funds require a minimum of \$10,000 to issue a scholarship:

Avis Schnurr Memorial Fund Rachel Ryan Burns Memorial Fund Robert Ward Memorial Fund

Shirley Bilton Memorial Fund

Sue Williamson Memorial Fund

Tad Dahms Memorial Fund

Planned Giving

Will or Planned Giving Vehicle

These members have provided for the futute benefit of the America Paint Horse Foundation by including the association in their will or other planned giving vehicle.

Chuck and Sherry Marx, Prescott, Arizona Wendall and Peggy Cummings, Sedalia, Colorado

